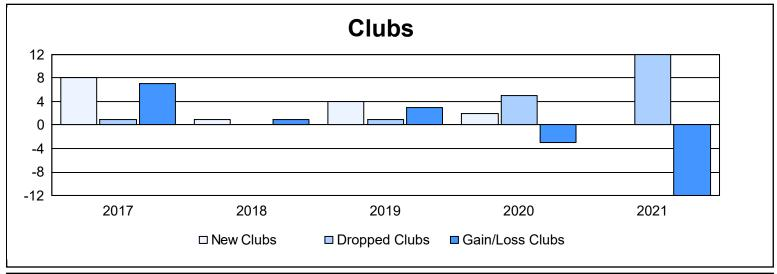
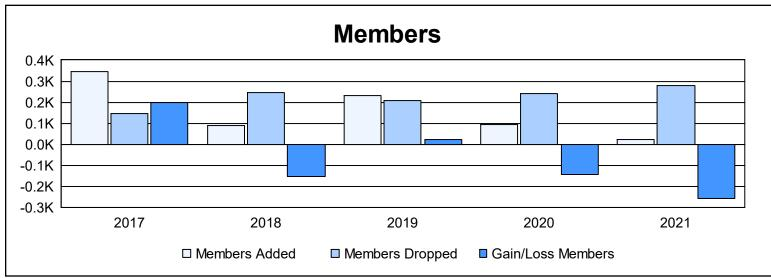
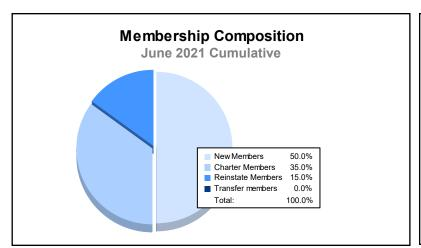
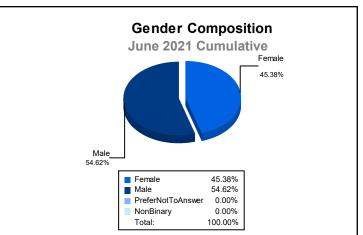
District 132 As of June 2021 Cumulative

Year	New Clubs	Dropped Clubs	Gain/ Loss Clubs	New Members	Charter Members	Reinstate Members	Transfer Members	Total Member Added	Total Members Dropped	Gain/ Loss Members
2016-2017	8	1	7	161	174	9	1	345	145	200
2017-2018	1	0	1	56	21	10	2	89	244	-155
2018-2019	4	1	3	69	141	19	0	229	206	23
2019-2020	2	5	-3	43	44	1	7	95	241	-146
2020-2021	0	12	-12	10	7	3	0	20	277	-257
Average	3	4	-1	68	77	8	2	156	223	-67









MBR0065 Page 2 of 2 11/15/2021 2:33:10AM